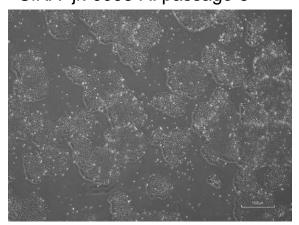
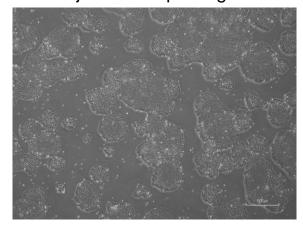
## [ CiRA-jk-0093 ] Morphology of iPSC colonies


CiRA -jk-0093-A: passage-3



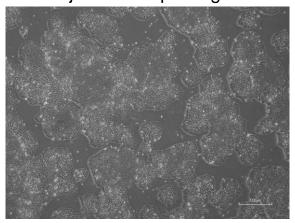
CiRA -jk-0093-B: passage-3



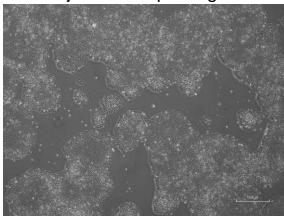
CiRA -jk-0093-C: passage-3



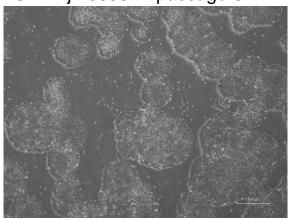
CiRA -jk-0093-D: passage-3



CiRA -jk-0093-E: passage-3



CiRA -jk-0093-F: passage-3



( All images were captured at 4x magnification )



This project was supported by AMED, Japan Agency for Medical Research as a research program of "Construction of comprehensive iPSC library on Japanese healthy donors".